## **GO Bonfiglioli**



# AxiaVert Series

Premium frequency inverters



### **AxiaVert series**

Bonfiglioli AxiaVert (AXV) series is designed to allow **great flexibility** and **top-level performance**, making it suitable for a **wide range of applications**. Thanks to its modular system, the AxiaVert series offers integrated Functional Safety, optional encoder evaluation (including digital encoders like Hiperface DSL and EnDat 2.2) and open communication protocols complying with Industry 4.0 standards and an intuitive GUI for commissioning and monitoring.

#### The series include:

- 3 phase 400V mains: 0.25 15 kW
- 3 phase 230V mains: 0.25 9.2 kW
- 1 phase 230V mains: 0.25 3 kW



## **Applications**

#### The highly flexible and modular automation system for a wide spectrum of applications

Whether in material working, logistics, automated storage, packaging or textile the frequency inverters of the AxiaVert series are **optimized for numerous applications**.

Thanks to its **modular structure**, the system can be **flexibly adapted** to meet highly diversified requirements. Machine designs are allowed great freedom in the selection of hardware modules and accessories, together with fully customizable software functionalities.

In addition, the AxiaVert series is characterized by **great process versatility** thanks to high compatibility with a wide range of motors (asynchronous, permanent magnet synchronous, synchronous reluctance) and the possibility to select reliable embedded motion and control features, making the drive optimal for many different applications.

Our offer expands far beyond standard, providing the **right solutions tailored to the most demanding customers' requirements**.









## **AxiaVert** key features and benefits

## The top-level Functional Safety, high control performance, IIoT-ready solution for a wide spectrum of applications

In order to be able to respond to the specific requirements of applications across sectors and to different degrees of complexity, the AxiaVert series offers a complete set of modular and flexible features and functionalities:



#### Flexible communication protocols complying with automation and Industry 4.0 standards

Smooth integration into automation networks thanks to the compatibility with a wide range of fieldbus protocols and machine controllers

Dedicated communication and monitoring functions fostering the **optimization of production** and **increasing the efficiency** of the entire applications in accordance with Industry 4.0 standards.



#### Wide range of advanced integrated Functional Safety capabilities

The different Functional Safety variants allow selecting the most suitable variant in terms of costs and performance to match the functions actually needed. This approach optimizes the configuration, reduces the need for external safety components and installation space while ensuring a safe and controlled operation of all kind of applications, minimizing hazardous states, and hence damage to persons, property and environment.



#### High accuracy in Speed, Position and Torque control with or without encoder feedback

The smooth and accurate motion control for open and closed loop applications maximizes the machine efficiency and productivity. Therefore, manufacturing capabilities are expanded for a wide range of motion requirements, including high speed motors, multifeedback and multi-motor applications.



#### Wide range of option modules, IEC 61131-3 PLC programming

Thanks to its modular structure, the system can be flexibly adapted to meet many different application requirements by selecting the suitable hardware modules and accessories, combining the embedded standard software functionalities and customizing furthermore the operational behavior as needed, through user-level PLC software programmability.



### Integrated device and application monitoring

Diagnostics, alarm management, predictive maintenance on the motion chain components and at machine level, allowing:

- · reduction in maintenance costs
- reduction in machine failures and downtime
- · lower stock of spare parts
- longer service life of parts
- increased efficiency and productivity improved operator safety



## Supported control of wide range of motor types with high value motion and control features

Great process versatility thanks to high compatibility with a wide range of motors (asynchronous, permanent magnet synchronous, synchronous reluctance) and the possibility to select reliable embedded motion and control features, making the drive optimal for many different applications.



#### Graphical user interface for PC and mobile devices, wired and wireless connectivity (USB, Bluetooth), graphical keypad

High-end user experience thanks to user friendly graphic interfaces, allowing the guided start up, commissioning and tuning of the inverter, the motion chain components and the application, in both online and offline mode, also in wireless and mobile connection. Performance monitoring, optimization and servicing also from remote. High level of security and simplicity in device management thanks to the availability of different access levels and user profiles.

AxiaVert Series

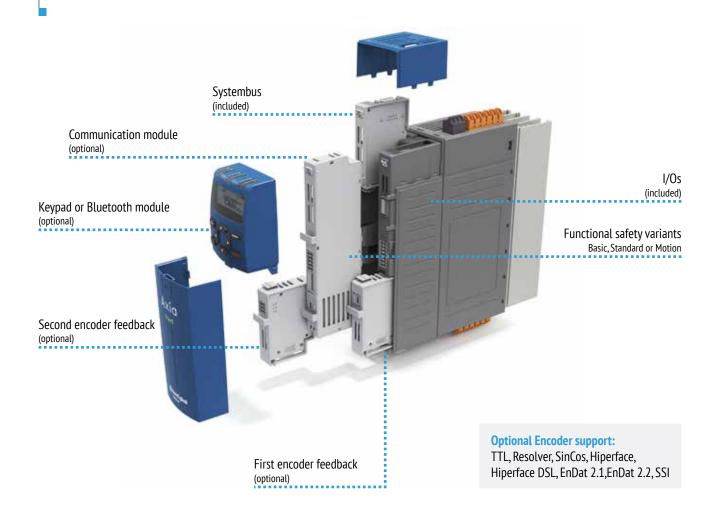
## **Modular system (options overview)**

#### Great modularity to allow high flexibility for a wide range of applications.

Thanks to its modular structure, the system can be flexibly adapted to meet many different application requirements by selecting among the suitable hardware modules, variants and accessories:

- · Different frame sizes and electrical power sizes for different mains voltages
- Different mounting variants and options allow optimum mechanical designs for the electrical cabinet and cooling concepts (Wall mounting with Air Cooling, Feed-Through mounting, ColdPlate and Vibration resilient mounting kit for Air Cooling devices)
- · Different Functional Safety variants (Basic, Standard or Motion) allow price and performance fitting selections
- · Variant with integrated PLC for freely programmable application adjustments
- Optional Keypad\* Module with USB-C compatible connector for PC connection
- · Optional Bluetooth\* Module for connection to PC or mobile phone
- · Optional Fieldbus Communication module
- · Optional First Encoder module
- · Optional Second Encoder module
- · Accessories to select from like mains chokes, filters, brake resistors
- · Optional Cable sets for connection to BMD motors

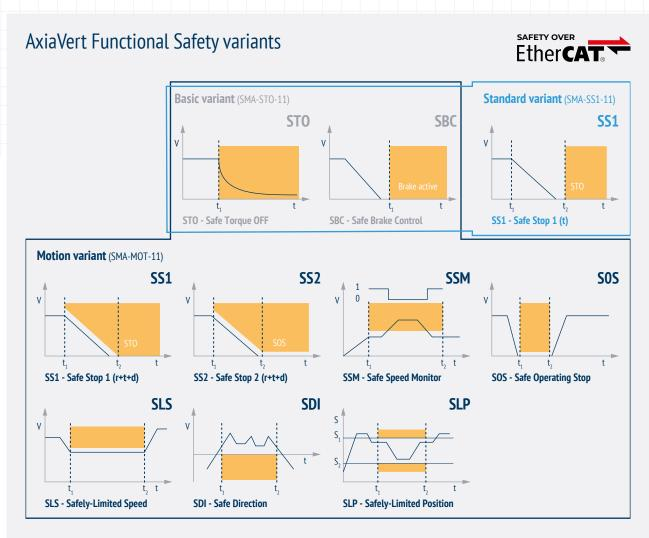
(\*) Keypad and Bluetooth Module cannot be used at the same time



## **AxiaVert Functional Safety**

#### Different integrated Functional Safety variants to suit every applications' requirements

The AxiaVert series offers integrated Functional Safety according to SIL 3 (EN 61508) and PL e (EN 13849-1), organized into **different variants**, which can be selected to best suit the application's requirements, **optimizing price and performance** to match the machine functions.



The Basic variant (SMA-STO-11) includes Safe Torque Off (STO) and Safe Brake Control (SBC), while the Standard variant (SMA-SS1-11) introduces also SS1-t (Safe Stop 1 with time monitoring) reducing the necessity for an external Functional Safety switch.

The Motion variant (SMA-MOT-11) adds optional advanced Functional Safety features typically required in motion application according to ISO13849-1 PLe/Cat.4 and IEC61508 SIL3, product standard 61800-5-2. Among these, the functions connected with speed SLS, SLS-SL and SSM are available both sensorless and in closed loop, with the possibility to dynamically set several different safe speed thresholds directly via safety fieldbus. These additional sensorless speed supervision features comply with SIL 2 (EN 61508) and PL d (EN 13849-1). The closed loop safety functionalities are made available with Hiperface DSL safety encoder. The FSoE (Fail Safe over EtherCAT) included in the Motion variant allows, in combination with the EtherCAT communication module, the easy integration into Functional Safety communication environments.

The AxiaVert series also offers cost effective product configurations without any Functional Safety features.

## **AxiaVert Connectivity**

#### Communication and Industry 4.0 readiness

The advanced digital and open communication protocols complying with automation and Industry 4.0 standards allow a **smooth integration into automation networks** thanks to the compatibility with a **wide range of fieldbus protocols** and the possibility to extend the AxiaVert series with the OPC-UA protocol.

**Communication encryption** is embedded by design in the AxiaVert to ensure **secure communication**.

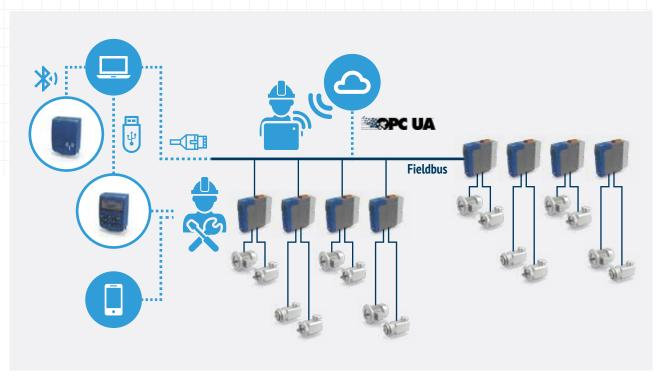
Thanks to the embedded resources and communication capabilities, it is possible to gather and elaborate data regarding the device status and energy monitoring which are subsequently processed through statistical analysis for real time diagnostics, alarm management, predictive maintenance on the motion chain components and at machine level, allowing:

- reduction in maintenance costs
- · reduction in machine failures and downtime
- lower stock of spare parts
- longer service life of parts
- · increased efficiency and productivity
- · improved operator safety

#### Commissioning and monitoring made easy

The AxiaVert series offers different options for tuning and diagnostic:

- · a mobile App, available for iOS with Bluetooth connection
- a **keypad** with USB-C compatible connection and MMC to store inverter files that can be exchanged with another AxiaVert inverter or a PC
- · a PC GUI with cable bound (USB or Ethernet) or Bluetooth connection
- The OPC-UA protocol allows the exchange of parameter sets between users and inverters and an easy access to cloud-based information about inverters and applications from anywhere via an online connection, useful also for condition monitoring.

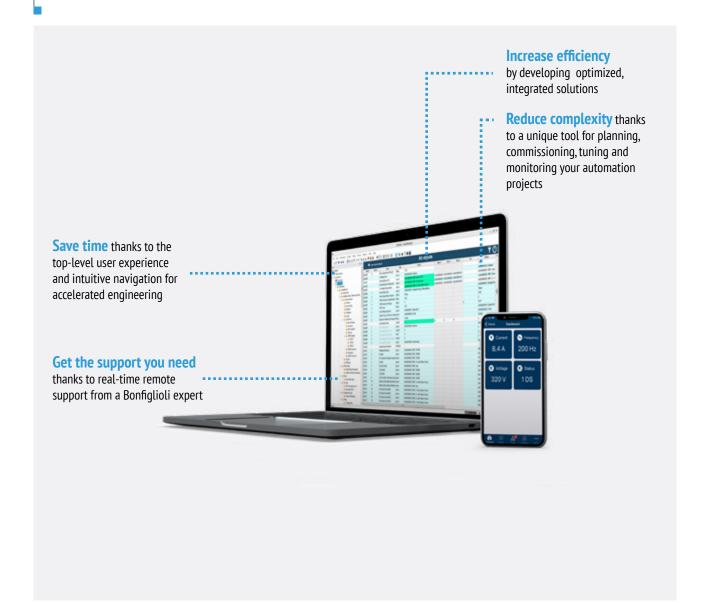


## **AxiaManager**

AxiaManager is the **engineering software** for **the planning, commissioning, operation and monitoring** of the AxiaVert inverters series, providing a range of practical tools to manage the resources of your AxiaVert inverter completely and efficiently.

AxiaManager is available as a **Windows PC GUI** and as a **mobile App** for an instant access to the drive status and configuration with a **simplified user interface**.

Characterized by a **top-level user experience** and available in Simple and Advanced mode, it offers **optimized workflows** for both occasional and professional users, ensuring marked savings in terms of time and costs thanks to **accelerating engineering**. In addition, users can count on the support from a Bonfiglioli expert from the phase of commissioning to troubleshooting thanks to the **online remote support** function.



AxiaVert Series

## **AxiaVert Specifications (features always onboard)**

The following specifications are always included for each size and power range

#### Mechanical & Electrical

- Compact book shape design for easy integration in electrical cabinets
- Plug in control terminals for easy and fast connection
- Plug in power terminals in frame sizes 1 to 4
- DC link bus for "energy sharing" in multidrive system architectures
- Integrated brake transistor for brake resistor connection on all sizes by default
- Integral EMI filters (EN 61800-3) up to 9.2 kW

#### Automation

- Freely programmable and pre-setup I/O's
- · HTL encoder evaluation via I/O's
- Freely programmable Relay output
- Dedicated Brake Control connector
- External DC 24V supply input for control board supply from backup systems with easy daisy chaining connector
- Deactivation and Reactivation of internal EMC filters (in example for operations in IT mains) with a jumper bridge
- Proprietary Systembus for easy integration of electronic gear applications

#### **Motor Control**

- Vector Control of asynchronous motors,
   synchronous motors and synchronous reluctance
   motors (all with or without encoder feedback)
- V/f Control of asynchronous motors
- Preset values for Bonfiglioli motors to reduce commissioning times
- Auto-tuning for advanced motor parameters
- Auto-tuning for angle determination (Resolver or absolute encoder) for Synchronous motors
- · Motor thermal evaluation

#### Modularity

- Up to 2 optional encoder modules for speed & positioning control
- Optional Fieldbus communication (EtherCAT, PROFINET and other)
- Optional Keypad or Bluetooth module

#### Application Control

- Motor chopper function to increase braking power without brake resistors
- · 4 independent data sets
- Flying restart
- · Spindle control with tool change positioning
- · Electronic gear with optional phasing
- PID control in example for process controlling
- · Intelligent current limits
- Configurable power failure management for controlled ramping down

#### Motion Control Interface

- Configurable high speed control loops for position control and speed control
- Motion control interface with CiA402 support for easy integration with external PLC including CSP mode
- S-ramps selection with separate adjustable acceleration/deceleration and jerk limitation

#### Monitoring & Diagnosis

- Up to 6 LEDs for signaling device status, fieldbus status and Functional Safety status
- Adjustable motor protection functions
- Overload protection and automatic best switching frequency adjustment
- Phase monitoring (motor and mains)
- Encoder monitoring
- · Mean and peak values storage
- Fault register (application and device)

#### User Interface

- Optional Extension with optional keypad, PC connection (wireless, USB-C compatible or Ethernet) or mobile App (wireless)
- User management (different access levels for parameterization)

#### Secure Communication

 Secure Communication by design with TLS encryption and Authentication management for user interactions via local, remote and IloT connectivity

### **Global Presence**



Bonfiglioli is a market force with a presence spanning 22 countries on 5 continents. Our organization makes the most of geographic proximity to offer complete solutions combining efficiency and competence.











#### We Are a Global Company

Thanks to an international network of sales branches and closely interconnecting production plants, we can guarantee the same high standards of Bonfiglioli quality anywhere at any given time. Aware that our direct presence in local markets is the key to long-lasting success, our family includes 20 sales branches, 15 production plants and more than 500 distributors around the world.

Our organization is always close by, offering complete and efficient solutions and supporting our customers with dedicated services, such as co-engineering or after-sales assistance.







## **Bonfiglioli Worldwide Locations**

#### **Australia**

Bonfiglioli Transmission (Aust.) Pty Ltd 2, Cox Place Glendenning NSW 2761 Locked Bag 1000 Plumpton NSW 2761

Tel. +61 2 8811 8000



#### **Brazil**

**Bonfiglioli Redutores do Brasil Ltda** 

Travessa Cláudio Armando 171 - Bloco 3 CEP 09861-730 - Bairro Assunção São Bernardo do Campo - São Paulo Tel. +55 11 4344 2322



#### China

Bonfiglioli Drives (Shanghai) Co. Ltd.

#68, Hui-Lian Road, QingPu District, 201707 Shanghai Tel. +86 21 6700 2000



#### **France**

Bonfiglioli Transmission s.a.

14 Rue Eugène Pottier Zone Industrielle de Moimont II 95670 Marly la Ville Tel. +33 1 34474510



#### Germany

**Bonfiglioli Deutschland GmbH** 

Sperberweg 12 - 41468 Neuss Tel. +49 0 2131 2988 0



**Bonfiglioli Vectron GmbH** 

Europark Fichtenhain B6 - 47807 Krefeld Tel. +49 0 2151 8396 0



**O&K Antriebstechnik GmbH** 

Ruhrallee 8-12 - 45525 Hattingen Tel. +49 0 2324 2050 1







#### India

Bonfiglioli Transmission Pvt. Ltd.

Mobility & Wind Industries AC 7 - AC 11 Sidco Industrial Estate Thirumudivakkam Chennai - 600 044 Tel. +91 844 844 8649



Discrete Manufacturing &

Process Industries - Motion & Robotics Survey No. 528/1 Perambakkam High Road Mannur Village, Sriperumbudur Taluk Chennai - 602 105 Tel. +91 844 844 8649



Discrete Manufacturing & Process Industries

Plot No.A-9/5, Phase IV MIDC Chakan, Village Nighoje Pune - 410 501 Tel. +91 844 844 8649



#### Italy

Bonfiglioli Riduttori S.p.A.

Discrete Manufacturing & Process Industries
Via Cav. Clementino Bonfiglioli, 1
40012 Calderara di Reno
Tel. +39 051 6473111



Mobility & Wind Industries

Via Enrico Mattei, 12 Z.I. Villa Selva 47122 Forlì Tel. +39 0543 789111



Discrete Manufacturing &

Process Industries
Via Sandro Pertini lotto 7b
20080 Carpiano
Tel. +39 02985081



Motion & Robotics Via Unione 49 - 38068 Rovereto Tel. +39 0464 443435/36



#### **New Zealand**

Bonfiglioli Transmission (Aust.) Pty Ltd

88 Hastie Avenue, Mangere Bridge, 2022 Auckland PO Box 11795, Ellerslie Tel. +64 09 634 6441



#### Singapore

**Bonfiglioli South East Asia Pte Ltd** 

8 Boon Lay Way, #04-09, 8@ Tadehub 21, Singapore 609964 Tel. +65 6268 9869



#### Slovakia

Bonfiglioli Slovakia s.r.o.

Robotnícka 2129 Považská Bystrica, 01701 Slovakia Tel. +421 42 430 75 64



#### South Africa Bonfiglioli South Africa Pty Ltd.

55 Galaxy Avenue, Linbro Business Park, Sandton, Johannesburg 2090 South Africa Tel. +27 11 608 2030



#### Spain

**Tecnotrans Bonfiglioli S.A** 

Pol. Ind. Zona Franca, Sector C, Calle F, nº 6 - 08040 Barcelona Tel. +34 93 447 84 00



#### Turkey

**Bonfiglioli Turkey Jsc** 

Atatürk Organize Sanayi Bölgesi, 10007 Sk. No. 30 Atatürk Organize Sanayi Bölgesi, 35620 Çiğli - Izmir Tel. +90 0 232 328 22 77



#### **United Kingdom**

Bonfiglioli UK Ltd.

Unit 1 Calver Quay, Calver Road, Winwick Warrington, Cheshire - WA2 8UD Tel. +44 1925 852667



#### USA

Bonfiglioli USA Inc.

3541 Hargrave Drive Hebron, Kentucky 41048 Tel. +1 859 334 3333



#### Vietnam

Bonfiglioli Vietnam Ltd.

Lot C-9D-CN My Phuoc Industrial Park 3 Ben Cat - Binh Duong Province Tel. +84 650 3577411





keep the world in motion.

#### **HEADQUARTERS**

Bonfiglioli S.p.A

Registered office: Via Cav. Clementino Bonfiglioli, 1 40012 Calderara di Reno - Bologna (Italy) Tel. +39 051 6473111

Head office: Via Isonzo, 65/67/69 40033 Casalecchio di Reno - Bologna (Italy)









